

[DEMOGRAPHICS] HSI HISPANIC SERVING

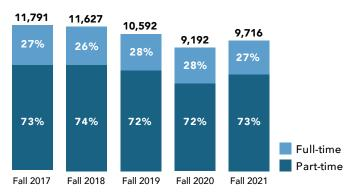
Race/Ethnicity: Fall 2021 Students

| Hispanic/Latino | [†] |
|------------------------|----------------------------|
| White | ⋔₳₶₳₶₳₶₳₶ |
| African-American/Black | nan 13% |
| Asian | 1 3% |
| Other/No Response | ************ |

Financial Aid: Fall 2021 Students

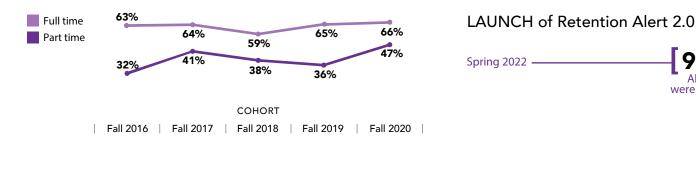
| Credit Students Receiving Financial Aid ——————————————————————————————————— | [45 %] |
|--|-----------------|
| Credit Students Who Qualify for Pell Grant | – [41 %] |

Headcount Enrollment: All Students



[RETENTION]

Fall to Fall retention rate of first time students

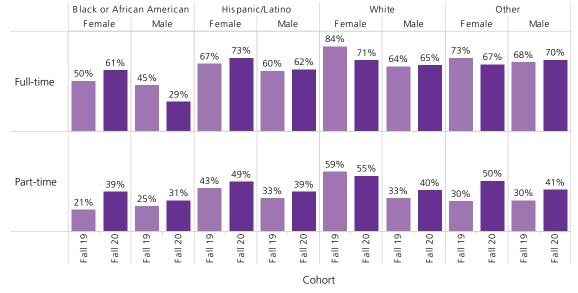




959

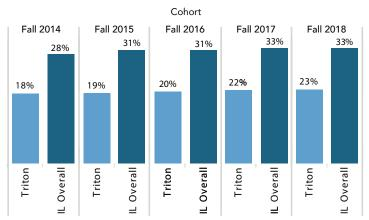
Alerts were created

[RETENTION] cont.

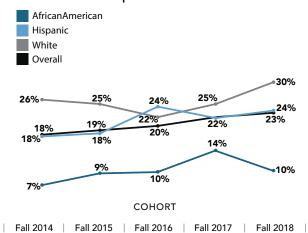


Fall to Fall Retention Rates of First Time Students: Comparison between Fall 19 and Fall 20 Cohorts

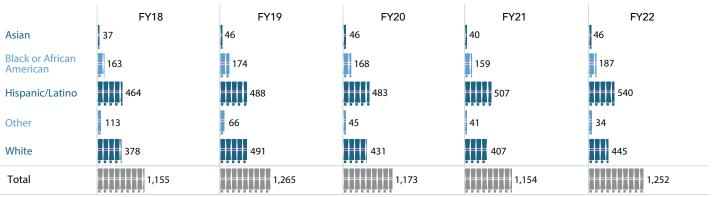
3 Year Graduation rate of First Time Full Time students



Achievement Gap in Graduation Rate



Number of Completers



Source: IPEDS, Triton ODS Reporting Database



Colleges of Illinois

