

**FACT BOOK** 2022



# **Table of Contents**

Introduction	3
About the Institution	4
Mission/Vision	4
Accreditation	4
Institutional Accreditation	4
Programs with Specialized Accreditation	5
Administration	7
Board of Trustees	7
Executive Team	7
Organization Chart	8
District Demographics	9
District Household and Family Characteristics	10
Educational Attainment within Triton District	10
Race/Ethnicity Distribution within Triton District	11
Active Programs of Study	12
Student Demographics: Fall 2022	16
Gender	16
Race/Ethnicity by Gender	16
Age Group Distribution	17
Pell Eligible and First-Generation Students	17
Enrollment Trend – Last Five Years.	18
Enrollment Trend in the Fall Term, 2018-2022	18
Fall Term Enrollment Headcount, 2018-2022 by Credit Load	19
Average Student Credit Load in the Fall Term, 2018-2022	19
Fall Term Enrollment Headcount, 2018-2022 by Gender	20
Fall Term Enrollment Headcount, 2018-2022 by Residency	20
Race/Ethnic Breakdown of Students Enrolled in Fall Term, 2018-2022	21
Average Age of Students Enrolled in Fall Term, 2018-2022	21
Credit Hour Enrollment by Student Type in Fall Term, 2018-2022	22
Fall Term Enrollment Headcount, by In-District Towns	23
as compared to the Census Population Data 2018-2022	23
Enrollment by Program/Concentration – Fall 2022	24

Course Section Offering by School and Mode of Delivery-Fall 2022	28
Arts and Sciences	28
Business and Technology	28
Health Careers and Public Services	29
Adult Education	29
Continuing Education	29
Degree Completions	30
Completers Counts/Degrees Awarded Counts, FY18-FY22	30
Completers by Subject/Department and Fiscal Year	31
Completion by Degrees/Certificates and Fiscal Year	32
Student Success	37
Outcomes after Eight Years: Full-Time, First-Time Students, 2013-14 Cohort	37
Retention Rate of Full-Time, First-Time Degree/Certificate Seeking Students	37
By Attendance Status and Cohort Year	37
Graduation Rate of Full-Time, First-Time Degree/Certificate Seeking Undergraduates with Years (150% of normal time to program completion), by Race/Ethnicity and Cohort Year	
Transfer-out Rate of Full-Time, First-Time Degree/Certificate Seeking Undergraduates v Years (150% of normal time to program completion), by Cohort Year	
Tuition, Fees, and Financial Aid	39
Tuition	39
Fees	39
Financial Aid (All Students) – Fall 2020	40
Financial Aid (Full-Time, First-Time Students) – Fall 2020	40
Employees	41
Employment Status Breakdown: Fall 2022	41
Instructional/Non-Instructional, by Race/Ethnicity and Gender: Fall 2022	41
Facilities	
Finance	43
Revenues	
Expenditures by Program	43

## Introduction

The Triton College 2022 Fact Book presents important statistics about Triton College on several topics including academic programs, student enrollment, graduates, student success, financial aid, facilities, and finance. The information covers the latest five-year period.

Questions on any information appearing in this document may be sent to research@triton.edu.

## **About the Institution**

### Mission/Vision

### MISSION STATEMENT

Valuing the individual, educating and serving the community.

### **VISION STATEMENT**

A community with equitable opportunity for growth and success.

### Accreditation

### **Institutional Accreditation**

Triton College is accredited by the Higher Learning Commission.

### HLC may be reached at:

The Higher Learning Commission 230 South LaSalle Street Chicago, IL 60604

Telephone: (800) 621-7440/(312) 263-0456

Fax: (312) 263-7462

Email: info@hlcommission.org

Web site: <a href="http://www.hlcommission.org/">http://www.hlcommission.org/</a>

# **Programs with Specialized Accreditation**

Aligned with External Certification/Licensure

<b>Automotive Technology</b>	Accrediting Agency	Certification and Licensure
Programs		
General Motors/ACDelco AAS	National Institute for Automotive Service Excellence (ASE)	Automotive Service Excellence (ASE) Certification(s) – students must pass two
Automotive Service Department Management AAS	National Institute for Automotive Service Excellence (ASE)	Automotive Service Excellence (ASE) Certification(s) optional
Automotive Technology Certificate and AAS	National Institute for Automotive Service Excellence (ASE)	Automotive Service Excellence (ASE) Certification(s) optional
Automotive Brake and Suspension Certificate	National Institute for Automotive Service Excellence (ASE)	Automotive Service Excellence (ASE) Certification(s) optional
Automotive Engine Performance Certificate	National Institute for Automotive Service Excellence (ASE) National Institute for Automotive	Automotive Service Excellence (ASE) Certification(s) optional Automotive Service Excellence
Automotive Engine Repair Certificate Automotive Transmission	Service Excellence (ASE)  National Institute for Automotive	(ASE) Certification(s) optional Automotive Service Excellence
Repair Certificate	Service Excellence (ASE)	(ASE) Certification(s) optional
<b>Business Programs</b>	Accrediting Agency	Certification and Licensure
Human Resources Management AAS	Accreditation Council for Business Schools and Programs	Not applicable
Accounting/Finance AAS	Accreditation Council for Business Schools and Programs	Not applicable
Accounting and Business Administration AS	Accreditation Council for Business Schools and Programs	Not applicable
Business Management AAS	Accreditation Council for Business Schools and Programs	Not applicable
Health Careers Programs	Accrediting Agency	Certification and Licensure
Certified Medical Assistant	Commission on Accreditation of Allied Health Education programs (CAAHEP)	Certified Medical Assistant (CMA) American Association of Medical Assistants (AAMA) Certification Exam
Diagnostic Medical Sonography	Commission on Accreditation of Allied Health Education programs (CAAHEP)	American Registry for Diagnostic Medical Sonography (ARDMS) Exam
Emergency Medical Technology	Not applicable	National Registry of Emergency Medical Technician (NREMT) Examination
Fire Science	Fire and Emergency Services Higher Education (FESHE)	State Fire Marshall Examination of the Completed Certificate
Nurse Assistant	Not applicable	State certification through Illinois Department of Public Health (IDPH)

Ophthalmic Technician	The International Council of	International Joint Commission on
	Accreditation (ICA)	Allied Health Personnel in
	Treereditation (1011)	Ophthalmology
Radiologic Technology	Joint Review Committee on	American Registry of Radiologic
	Education in Radiologic	Technologists (ARRT)
	Technology (JRCERT)	Certification Exam
		Illinois Emergency Management
		Agency (IEMA)/Division of
		Nuclear Safety (DNS) for Illinois
		State License
Registered Nurse	Accreditation Commission for	Registered Nurse Examination
	Education in Nursing (ACEN)	(NCLEX-RN)
	-	State License through Illinois
		Department of Financial and
		Professional Regulation (IDFPR)
Sterile Processing	Not applicable	Graduates qualify to apply to the
Technician		International Association of
		Healthcare Central Service
		Materiel Management
		(IAHCSMM) for eligibility to sit
		for the Certified Registered
		Central Service Technician
		(CRCST) Examination
Surgical Technology	Accreditation Review Council on	Graduates qualify to apply to the
	Education in Surgical Technology	National Board of Surgical
	(ARC-STSA) and	Technology and Surgical Assisting
	Commission on Accreditation of	for eligibility to sit for the certified
	Allied Health Education	Surgical Technologist (CST)
	programs (CAAHEP)	Examination

Where necessary or appropriate to its educational purposes, Triton maintains specialized accreditations for its programs to ensure that students are appropriately prepared to achieve in their educational and/or occupational goals.

## Administration

### **Board of Trustees**

Mark R. Stephens Chairman

Diane Viverito Vice Chairwoman

Tracy Jennings Secretary

Norma Hernandez
Glover Johnson
Board Member
Elizabeth Potter
Richard B. Regan
Naidelin Alvarez
Board Member
Student Trustee

### **Executive Team**

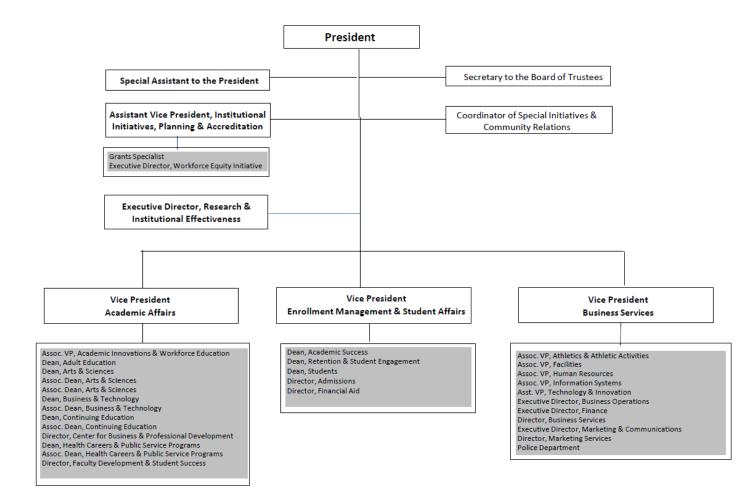
Mary-Rita Moore President

Susan Marie Campos Vice President, Academic Affairs Sean Sullivan Vice President, Business Services

Jodi Koslow Martin Vice President, Enrollment Management

and Student Affairs

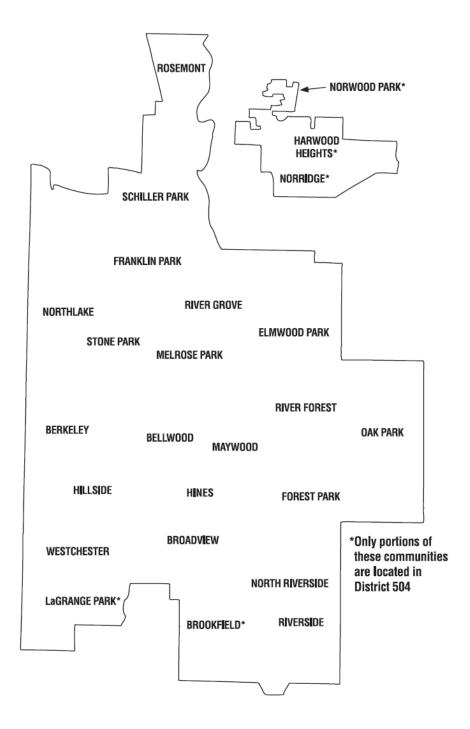
## **Organization Chart**



Effective July 2022

# **District Demographics**

The District consists of the following cities: Bellwood, Berkeley, Broadview, Brookfield (\*), Elmwood Park, Forest Park, Franklin Park, Harwood Heights (\*), Hillside, Hines, LaGrange Park (\*), Maywood, Melrose Park, Norridge (\*), North Riverside, Northlake, Norwood Park, Oak Park, River Forest, River Grove, Riverside, Rosemont (\*), Schiller Park, Stone Park, and Westchester.



## **District Household and Family Characteristics**

	Household	Family
<b>Median Income</b>	\$73,270	\$91,370
<b>Average Household Size</b>	2.7	3.4

Table 1: District Household and Family Characteristics

Data Source: Census.gov, American Community Survey (ACS) data 2020

### **Educational Attainment within Triton District**

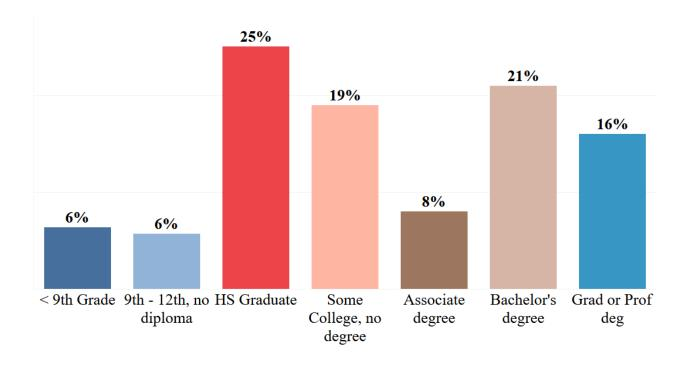


Chart 1: Educational Attainment within Triton District

Data Source: Census.gov, American Community Survey (ACS) data 2020

## **Race/Ethnicity Distribution within Triton District**

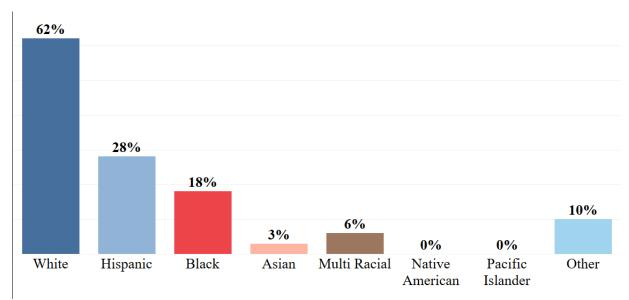


Chart 2: Race/Ethnicity Distribution

Data Source: Census.gov, American Community Survey (ACS) data 2020

People who identify their ethnicity as Hispanic may be of any race

0% for a category in the chart indicates that the percentage for that category is less than 1%

### **Age Group Distribution within Triton District**

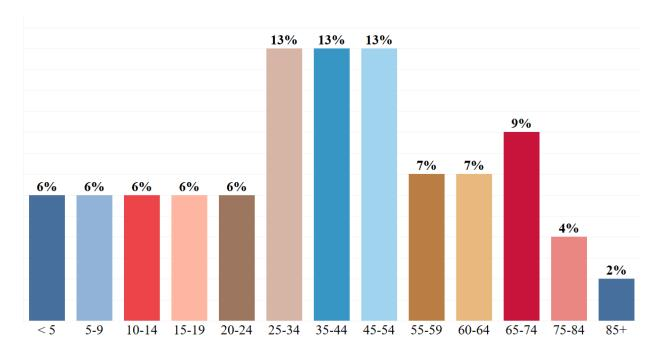


Chart 3: Age Group Distribution within Triton District

Data Source: Census.gov, American Community Survey (ACS) data 2020

# **Active Programs of Study**

As of Fall 2022, Triton has 124 active credit degree and certificate programs.

**Associate Degree Programs** 

		Associate Degree Frograms	
Curr Code	Academic Program	Title	Credit Required
C201A	HRT.HRT.AAS	Horticulture	60
C201E	HRT.SAG.AAS	Sustainable Agriculture Technology	60
C206A	BUS.ACC.AAS	Accounting/Finance	60
C206B	BUS.MGT.AAS	Business Management	60
C206F	HIA.RST.AAS	Restaurant Management	62
C206H	HIA.HMM.AAS	Hotel/Motel Management	64
C206J	BUS.HRM.AAS	Human Resource Management	60
C206L	HIA.CUL.AAS	Culinary Arts	63
C206M	HIA.BKG.AAS	Baking and Pastry Degree	63
C207A	CIS.CIS.AAS	Computer Information Systems	60
C207F	CIS.CNT.AAS	Computer Network & Telecom Systems	60
C207S	CIS.CYB.AAS	Cybersecurity & Information Assurance	60
C216C	SRT.SRT.AAS	Surgical Technology	63
C217B	NUM.NUM.AAS	Nuclear Medicine Technology	60
C217C	RAS.RAS.AAS	Radiologic Technology	60
C217E	DMS.DMS.AAS	Diagnostic Medical Sonography	60
C217I	OPH.OPH.AAS	Ophthalmic Technician	60
C218A	NUR.NUR.AAS	Nursing	60
C220A	EDU.ECE.AAS	Early Childhood Pathway -Level Iv Credential	60.5
C226B	BIS.BTC.AAS	Biotechnology Laboratory Technology	61
C235A	ARC.IBC.AAS	Construction Technology	61
C243A	CJA.CJA.AAS	Criminal Justice Administration	60
C243B	FIR.FIR.AAS	Fire Science	65
C247C	AUT.GMC.AAS	General Motors/Ac Delco	73
C247D	AUT.AUT.AAS	Automotive Technology	67
C247E	AUT.SDM.AAS	Service Department Management	64
C247J	AUT.PAC.AAS	Honda/Acura (Pact) Degree	72
C248A	ARC.ARC.AAS	Architecture	60
C248C	VIC.VIC.AAS	Visual Communication-Graphic Design	60
C248V	ENT.ENT.AAS	Mechanical Design	60
C249C	VIC.DPH.AAS	Digital Photography	60
C249V	ENT.MEC.AAS	Mechatronics	60

**Associate Degree Programs (cont..)** 

Curr Code	Academic Program	Title	Credit Required
C260A	REN.REN.AAS	Renewable Energy Technology	60
C280A	CE.FET.AAS	Facilities Engineering Technology	66
L224A	GEN.GEN.AGS	Associate in General Studies	60
U224A	AAD.AA.AA	Associate in Arts	60
U230A	ASD.AS.AS	Associate in Science	60

Table 2: Fall 2022 Active Degree Programs Data Source: ICCB Curriculum Master File

	Certificate Programs						
Curr Code	Academic Program	Title	Credit Required				
C306A	BUS.ACC.CERT	Accounting Assistant	31				
C306B	BUS.MGT.CERT	Business Management	30				
C306C	HIA.RST.CERT	Restaurant Management	33				
C306F	BUS.HRM.CERT	Human Resource Management	30				
С306Н	HIA.BKG.CERT	Baking and Pastry	31				
C306J	HIA.BVM.CERT	Beverage Management	30				
C306K	BUS.FSV.CERT	Financial Services Certficate	31				
C306L	BUS.SOC.CERT	Social Media Digital Marketing	30				
C306M	BUS.SCM.CERT	Supply Chain Management	30				
C307D	BUS.ADA.CERT	Executive Administration Assistant	30				
C317E	DMS.DMS.CERT	Diagnostic Medical Sonography	38				
C318A	CMA.CMA.CERT	Certified Medical Assistant	32				
C320A	EDU.ECE.CERT	Early Childhood Credential Pathway Level III	27.5				
C336A	HSE.PTR.CERT	Personal Trainer	20				
C343A	FIR.FIR.CERT	Fire Science	38				
C347C	AUT.AUT.CERT	Automotive Technology	52				
C347J	AUT.PAC.CERT	Honda/Acura (Pact)	57				
C348B	ENT.DSN.CERT	Design	25				
C348C	VIC.GRD.CERT	Visual Communications Graphic Design	30				
C348O	VIC.DPH.CERT	Digital Photography	30				
C360A	REN.REN.CERT	Renewable Energy Technology	29				
C380A	CE.FET.CERT	Facilities Engineering Technology	33				
C381A	CE.CSM.CERT	Critical Systems Maintenance	33				

		Certificate Programs (cont)	
Curr Code	Academic Program	Title	Credit Required
C382A	CE.HTH.CERT	Healthcare Facilities Maintenance	33
C383A	CE.MOM.CERT	Mobile Maintenance	33
C384A	CE.HOS.CERT	Hospitality Facilities Maintenance	33
C385A	FET.CMB.CERT	Commercial Building Sustainability	35
C401C	HRT.GRM.CERT	Grounds Maintenance	29
C401E	HRT.SFD.CERT	Sustainable Food Production	13
C401G	HRT.PAA.CERT	Horticulture-Pesticide Applicator	6
C401H	HRT.GGO.CERT	Greenhouse Growth Operations	16
C401I	HRT.SAG.CERT	Horticulture: Sustainable Agriculture	30
C406D	BUS.ETR.CERT	Entrepreneurship	30
C406F	HIA.HMM.CERT	Hotel/Motel Management	31
C407D	BUS.ADM.CERT	Administrative Assistant	17
C407J	CIS.WEB.CERT	Web Design and Technologies	30
C407M	CIS.NTM.CERT	Network Management	18
C407N	CIS.APL.CERT	A+ Microcomputer Technician	9
C407O	CIS.OAP.CERT	Office Applications Cert-Prep for Microsoft Certification	6
C407S	CIS.APA.CERT	Cybersecurity & Information Assurance	24
C407U	CIS.CLD.CERT	Cloud Computing Systems	21
C407V	CIS.DBS.CERT	Database Systems	24
C407W	CIS.CCN.CERT	Cisco Certified Network Associate (CCNA) Preparation	12
C407Y	CIS.SYA.CERT	Systems Administration	24
C416A	BUS.BKK.CERT	Bookkeeping	16
C417E	NAS.NAS.CERT	Nurse Assistant	7
C417G	SRT.SPT.CERT	Sterile Processing Technician	12
C420A	HIA.CUL.CERT	Culinary Training	30
C420B	EDU.ITC.CERT	Infant/Toddler Care	21
C420C	ECE.CDA.CERT	Early Childhood Career Pathway Level Ii-Certificate	15
C436A	HSE.SMG.CERT	Sports Management	9
C436B	HSE.SCP.CERT	Sports Conditioning	9
C437A	HSE.IWL.CERT	Integrative Wellness	8
C443A	CJA.COR.CERT	Criminal Justice Administration/Correction	27
C443B	CJA.LAE.CERT	Criminal Justice Administration/Law Enforcement	27
C443C	CJA.PST.CERT	Criminal Justice Private Security	10
C443D	CJA.ROT.CERT	Reserve Officer Training	23
C443E	CJA.PAT.CERT	Police Academy Training	24

		Certificate Programs (cont)	
Curr Code	Academic Program	Title	Credit Required
C444A	EMS.EMS.CERT	Emergency Medical Technician	8
C444D	FIR.BOP.CERT	Basic Operations Firefighter	16
C444E	FIR.CFO.CERT	Company Fire Officer	13
C444F	FIR.AFO.CERT	Advanced Fire Officer	14
C444G	FIR.PRV.CERT	Basic Fire Prevention Officer	6
C444H	FIR.APP.CERT	Fire Apparatus Engineer	3
C444I	FIR.SFT.CERT	Fire Department Safety Officer	6
C446G	ARC.CPT.CERT	Carpentry	17
С446Н	ARC.PLM.CERT	Plumbing	20
C446I	ENT.ELC.CERT	Electrical	16
C447B	AUT.BRK.CERT	Auto Brake And Suspension	19
C447C	AUT.EGP.CERT	Auto Engine Performance	24
C447D	AUT.ENR.CERT	Light Vehicle Maintenance	15
C447E	AUT.TRN.CERT	Automotive Transmission Repair	22
C447G	AUT.CVT.CERT	Truck Brake And Suspension	20
C447H	AUT.TER.CERT	Truck Engine Repair	16
C447I	AUT.TDR.CERT	Truck Drive Train Repair	26
C448S	ENT.FAB.CERT	Fabrication	24
C448T	ARC.ARC.CERT	Architectural Technology	21
C448V	ENT.MEC.CERT	Mechatronic	21
C448X	ARC.STD.CERT	Architectural Design	32
C448Y	ENT.WEL.CERT	Welding	16
C501A	BUS.CPA.CERT	Certified Public Accountant Pathway	32
C510A	BUS.PAR.CERT	Paralegal Studies	31
C515C	CIS.WPA.CERT	Windows Program/Advanced	18
C517G	DMS.VAS.CERT	Vascular Technology In Sonography	16
C520A	EDU.CCA.CERT	Early Childhood Administration & Management Advanced - Level I	26.5
C548E	ENT.CAD.CERT	CAD – Computer-Assisted Design	13
C548M	ARC.BMA.CERT	Advanced Building Information Modeling	6

Table 3: Fall 2022 Active Certificate Programs Data Source: ICCB Curriculum Master File

# **Student Demographics: Fall 2022**

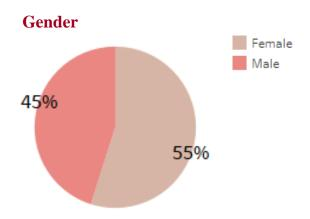


Chart 4: Fall Enrollment Gender, Fall 2022

Data Source: 10<sup>th</sup> day data

## Race/Ethnicity by Gender

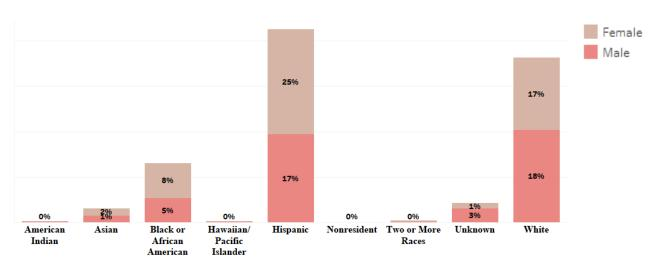


Chart 5: Fall Enrollment Race/Ethnicity by Gender, Fall 2022

Data Source: 10<sup>th</sup> day data

## **Age Group Distribution**

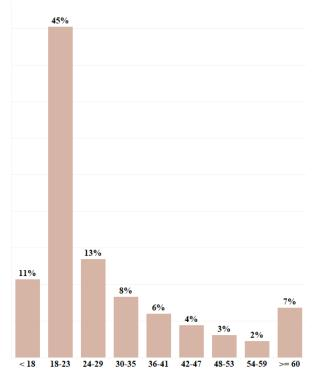


Chart 6: Fall 2022 Enrollment Age Distribution

Data Source: 10<sup>th</sup> day data

## **Pell Eligible and First-Generation Students**

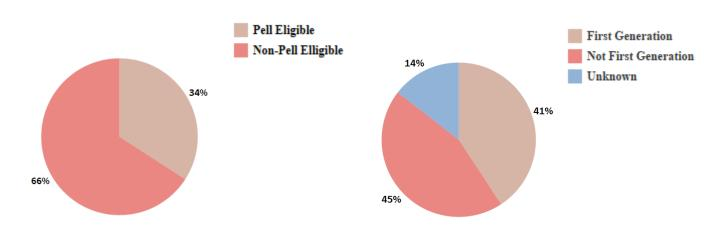


Chart 7: Fall 2022 Enrollment Pell Eligible Data Source: 10<sup>th</sup> day data

Chart 8: Fall 2022 Enrollment First Generation Data Source: 10<sup>th</sup> day data

(Pell Eligible and First-Generation Percentages are calculated for the credit student population; excluding Dual Credit)

## **Enrollment Trend – Last Five Years**

### **Definitions**

Credit Student: A student enrolled in college level or developmental education courses
Non-Credit Student: A student enrolled only in Adult Education or Continuing Education courses
New Student: A student who is enrolling for the first time at Triton College
10<sup>th</sup> Day: The enrollment census day for federal and state reporting

### **Enrollment Trend in the Fall Term, 2018-2022**

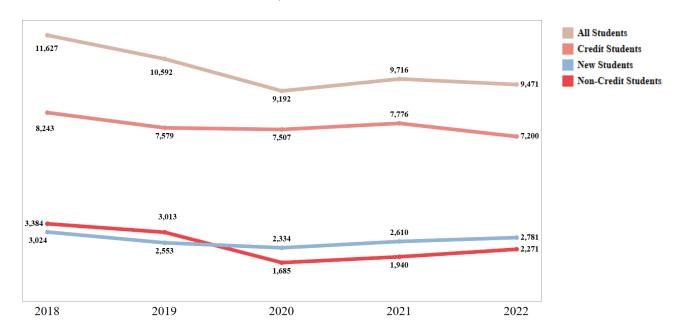


Chart 9: Fall Term Enrollment Headcount, 5-yr trend Data Source: 10<sup>th</sup> day data

## Fall Term Enrollment Headcount, 2018-2022 by Credit Load

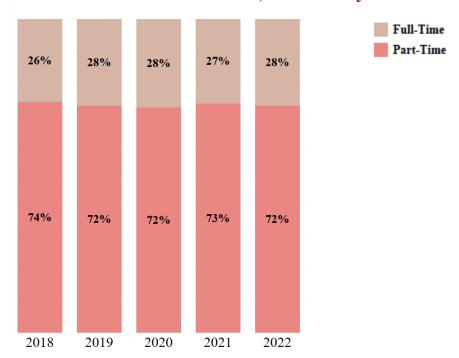


Chart 10: Fall Term Enrollment Headcount, Credit Load Data Source: 10<sup>th</sup> day data

## Average Student Credit Load in the Fall Term, 2018-2022

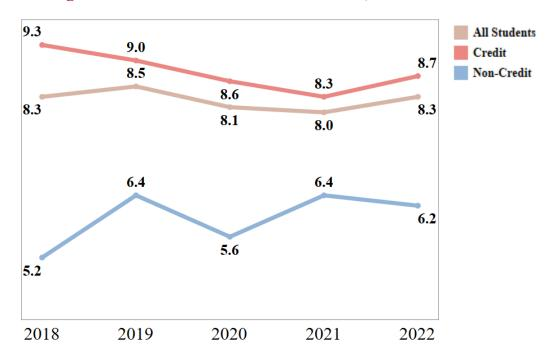


Chart 11: Fall Enrollment Average Credit Load, 5-yr Trend Data Source: 10<sup>th</sup> day data

## Fall Term Enrollment Headcount, 2018-2022 by Gender

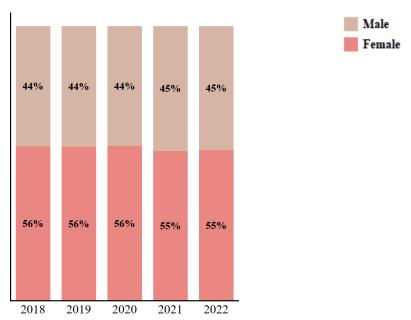


Chart 12: Fall Term Enrollment Headcount, Gender

Data Source: 10<sup>th</sup> day data

## Fall Term Enrollment Headcount, 2018-2022 by Residency

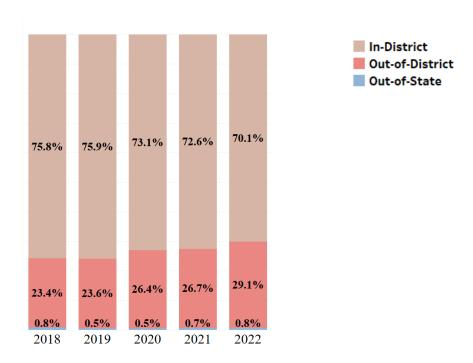


Chart 13: Fall Term Enrollment Headcount, Residency

Data Source: 10<sup>th</sup> day data

## Race/Ethnic Breakdown of Students Enrolled in Fall Term, 2018-2022

		١	/ear/Term		
Ethnicity	Fall '18	Fall '19	Fall '20	Fall '21	Fall '22
AMERICAN INDIAN / NATIVE ALASKAN	0%	0%	0%	0%	0%
ASIAN	3%	3%	3%	4%	3%
BLACK/AFRICAN-AMERICAN	16%	14%	14%	13%	13%
HAWAIIAN/PACIFIC ISLANDER	0%	0%	0%	0%	0%
HISPANIC or LATINO	40%	42%	40%	42%	43%
OTHER/NO RESPONSE	7%	7%	6%	5%	4%
TWO or MORE RACES	0%	1%	1%	0%	1%
WHITE	34%	33%	36%	36%	36%

Table 4: Fall Enrollment Race/Ethnicity, 5-yr Trend
Data Source: 10<sup>th</sup> day data
Note: 0% indicates less than 1%

## Average Age of Students Enrolled in Fall Term, 2018-2022

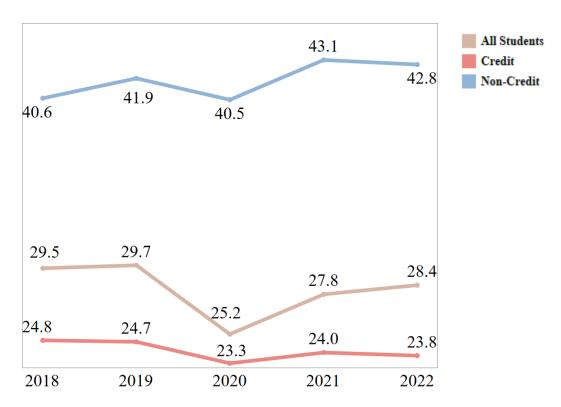


Chart 14: Fall Enrollment Average Age, 5-yr Trend Data Source: 10<sup>th</sup> day data

## Credit Hour Enrollment by Student Type in Fall Term, 2018-2022

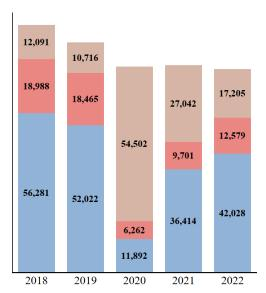


Chart 15: All Students Credit Hours

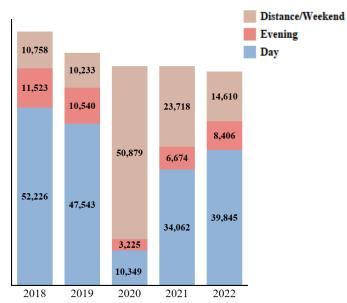


Chart 16: Credit Students Credit Hours

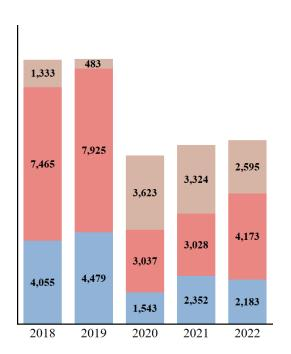


Chart 17: Non Credit Students Credit Hours Data Source: 10<sup>th</sup> day data

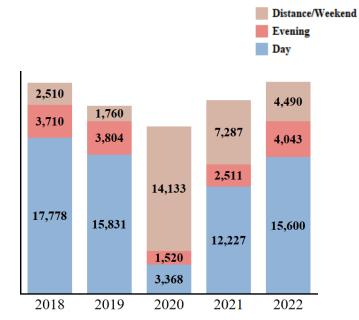


Chart 18: New Students Credit Hours Data Source: 10<sup>th</sup> day data

# Fall Term Enrollment Headcount, by In-District Towns as compared to the Census Population Data 2018-2022

					Tota	il Headcoun	t			% Change	% Change
Town	Sector	Population**		Fall '18	Fall 19	Fall '20	Fall '21	Fall '22		18-22	21-22
Bellwood	(	C 18799		444	410	346	343	317	ı	-28.6%	-7.6%
Berkeley	V	V 5079	i	133	134	90	86	98	- 1	-26.3%	14.0%
Broadview		C 7677	- 1	206	165	134	123	113	- 1	-45.1%	-8.1%
Brookfield*	:	S 9797	- 1	228	190	163	191	179	- 1	-21.5%	-6.3%
Elmwood Park	I	24274	- 1	771	738	543	547	584	1	-24.3%	6.8%
Forest Park		C 13808	- 1	251	215	152	153	173	1	-31.1%	13.1%
Franklin Park	V	V 17779	i	708	620	513	542	490	i	-30.8%	-9.6%
Harwood Height:		N 7973	i	231	183	269	302	284	i	22.9%	-6.0%
Hillside	:	s 7937	i	165	166	142	135	125	i	-24.2%	-7.4%
LaGrange Park*	:	S 2324	i	39	40	38	40	26	ì	-33.3%	-35.0%
Maywood		23351	i	654	584	411	465	416	ì	-36.4%	-10.5%
Metrose Park	V	V 25404	i	1302	1199	875	957	885	i	-32.0%	-7.5%
Norridge*		N 13742	i	419	355	567	635	601	i	43.4%	-5.4%
North Riverside	:	S 12235	i	145	134	100	93	104	i	-28.3%	11.8%
Northiake	¥	V 6460	i	472	457	350	399	369	i	-21.8%	-7.5%
Oak Park		E 52102	i	967	878	854	739	719	i	-25.6%	-2.7%
River Forest		E 10883	i	245	197	163	161	154	i	-37.1%	-4.3%
River Grove	V	V 9957	i	424	415	331	326	340	i	-19.8%	4.3%
Riverside	:	S 8748	i	143	139	117	131	136	i	-4.9%	3.8%
Rosemont*	1	N 2504	i	53	41	42	45	40	i	-24.5%	-11.1%
Schiller Park		N 11499	i	368	355	287	300	243	i	-34.0%	-19.0%
Stone Park		C 4842	i	145	132	78	92	92	i	-36.6%	0.0%
Westchester	:	S 16255	i	228	217	162	177	159	i	-30.3%	-10.2%
Total		313,429		8,741	7,964	6,727	6,982	6,647		-24.0%	-4.8%
					Tota	al Headcour	<b>t</b>			% C	hange
Sector		Population**		Fall '18	Fall '19	Fall '20	Fall '21	Fall '22		18-22	'21-'22
WEST		64,679		3,039	2,825	2,159	2,310	2,182	ī	-28.2%	-5.5%
NORTH		59,992	i	1,842	1,672	1,708	1,829	1,752	i	-4.9%	-4.2%
CENTRAL		68,477	i	1,700	1,506	1,121	1,176	1,111	i	-34.6%	-5.5%
EAST		62,985	i	1,212	1,075	1,017	900	873	i	-28.0%	-3.0%
SOUTH		57,296	i	948	886	722	767	729	i	-23.1%	-5.0%
		313,429		8,741	7,964	6,727	6,982	6,647		-24.0%	-4.8%

<sup>\*</sup>Only portions of these communities are in-district, however, population figures have been adjusted to reflect only in-district population for those communities.

Source: 10th Day Snapshot; United States Census, ACS 2020.

Table 5: Fall Term District Enrollment Headcount

Data Source: 10<sup>th</sup> day data

<sup>\*\*</sup>Population figures are based on Census.gov, American Community Survey(ACS) 2020 Data. Population figures for communities that are partially in the district have been adjusted to reflect only in-district population.

# **Enrollment by Program/Concentration – Fall 2022**

Academic Program	Title	Curr Code	Counts
AAD.AA.AA	Associate In Arts	U224A	1285
ARC.ARC.AAS	Architecture	C248A	57
ARC.ARC.CERT	Architectural Technology	C448T	13
ARC.BMA.CERT	Building Information Modeling/BIM Advanced	C548M	6
ARC.CPT.CERT	Carpentry	C446G	30
ARC.IBC.AAS	Construction Technology	C235A	37
ARC.PLM.CERT	Plumbing	C446H	19
ARC.STD.CERT	Architectural Design	C448X	10
ASD.AS.AS	Associate In Science	U230A	174
AUT.AUT.AAS	Automotive Technology	C247D	121
AUT.AUT.CERT	Automotive Technology	C347C	33
AUT.BRK.CERT	Auto Brake And Suspension	C447B	7
AUT.CVT.CERT	Truck Brake And Suspension	C447G	2
AUT.EGP.CERT	Auto Engine Performance	C447C	7
AUT.ENR.CERT	Light Vehicle Maintenance	C447D	6
AUT.GMC.AAS	General Motors/Ac Delco	C247C	39
AUT.PAC.AAS	Honda/Acura (Pact) Degree	C247J	8
AUT.PAC.CERT	Honda/Acura (Pact)	C347J	10
AUT.SDM.AAS	Service Department Management	C247E	15
AUT.TER.CERT	Truck Engine Repair	C447H	1
AUT.TRN.CERT	Automotive Transmission Repair	C447E	5
BES.ANT.AA	Anthropology Emphasis	U224A31	5
BES.PHL.AA	Philosophy and Logic Emphasis	U224A38	3
BES.PSY.AA	Psychology Emphasis	U224A42	207
BES.SWK.AA	Sociology/Social Work Emphasis	U224A44	85
BIS.BTC.AAS	Biotechnology Laboratory Technology	C226B	23
BUS.ACC.AAS	Accounting/Finance	C206A	90
BUS.ACC.AS	Associate in Science/Accounting & Business Administration	U230A06	194
BUS.ACC.CERT	Accounting Assistant	C306A	18
BUS.ADA.CERT	Executive Administration Assistant	C307D	5
BUS.ADM.CERT	Administrative Assistant	C407D	5
BUS.BKK.CERT	Bookkeeping	C416A	22
BUS.CPA.CERT	Certified Public Accountant Pathway	C501A	5
BUS.ETR.CERT	Entrepreneurship	C406D	27
BUS.FSV.CERT	Financial Services Certificate	C306K	1
BUS.HRM.AAS	Human Resource Management	C206J	38
BUS.HRM.CERT	Human Resource Management	C306F	17
BUS.MGT.AAS	Business Management	C206B	298
BUS.MGT.CERT	Business Management	C306B	61
BUS.OFA.CERT	Office Assistant	C407D	2

BUS.PAR.CERT	Paralegal Studies	C510A	7
BUS.SCM.CERT	Supply Chain Management Certificate	C306M	1
BUS.SOC.CERT	Social Media Digital Marketing	C306L	6
CE.CSM.CERT	Critical Systems Maintenance	C381A	16
CE.FET.AAS	Facilities Engineering Technology	C280A	633
CE.FET.CERT	Facilities Engineering Tech	C380A	577
CE.HOS.CERT	Hospitality Facilities Maintenance	C384A	15
CE.HTH.CERT	Healthcare Facilities Maintenance	C382A	11
CE.MOM.CERT	Mobile Maintenance	C383A	19
CIS.APL.CERT	A+ Microcomputer Technician	C407N	18
CIS.CIS.AAS	Computer Information Systems	C207A	89
CIS.CNA.CERT	Cybersecurity/CCNA Certification	C407S	1
CIS.CNT.AAS	Computer Network & Telecom Systems	C207F	16
CIS.CSI.AS	Computer Science (Information Systems) Emphasis	U230A11	97
CIS.CST.AS	Computer Science (Technical) Emphasis	U230A12	71
CIS.CYB.AAS	Cybersecurity & Information Assurance	C207S	42
CIS.CYB.CERT	Cybersecurity & Information Assurance Certificate	C407S	14
CIS.CYF.CERT	Cybersecurity/Cyber Forensics Concentration	C407S	2
CIS.DBS.CERT	Database Systems	C407V	4
CIS.DDE.AAS	Database Design	C207A	4
CIS.GPR.AAS	Game & Program Development Concentration	C207A	19
CIS.LNX.AAS	LINUX Professional Concentration	C207A	1
CIS.NTM.CERT	Network Management	C407M	5
CIS.NWT.CERT	Network Technician	C405B	1
CIS.SYA.CERT	Systems Administration	C407Y	2
CIS.WEB.CERT	Web Design And Technologies	C407J	3
CIS.WPA.CERT	Windows Program/Advanced	C515C	5
CJA.CJA.AA	Criminal Justice Administration Emphasis	U224A43	128
CJA.CJA.AAS	Criminal Justice Administration	C243A	96
CJA.CJA.AS	Criminal Justice Administration Emphasis	U230A43	27
CJA.COR.CERT	Criminal Justice Administration/Correction	C443A	3
CJA.LAE.CERT	Criminal Justice Administration/Law Enforcement	C443B	23
CJA.PAT.CERT	Police Academy Training	C443E	57
CJA.PST.CERT	Criminal Justice Private Security	C443C	1
CJA.ROT.CERT	Reserve Officer Training	C443D	23
CMA.CMA.CERT	Certified Medical Assistant	C318A	20
DMS.DMS.AAS	Diagnostic Medical Sonography	C217E	24
DMS.DMS.CERT	Diagnostic Medical Sonography	C317E	3
ECE.CDA.CERT	Early Childhood Career Pathway Level Ii-Certificate	C420C	19
EDU.BTH.AA	Education (EC Trans Path, Level II Gate-Opportunity) Employment	U224A14	63
EDU.CCA.CERT	Early Childhood Administration & Management Advanced - Level I	C520A	11
EDU.ECE.AAS	Early Childhood Pathway -Level Iv Credential	C220A	50

EDU.ECE.CERT	Early Childhood Credential Pathway Level Iii	C320A	12
EDU.EED.AA	Education-Elementary Education Emphasis	U224A12	71
EDU.ITC.CERT	Infant/Toddler Care	C420B	12
EDU.SED.AA	Education-Secondary Education Emphasis	U224A13	31
EDU.SPC.AA	Education-Special Education Emphasis	U224A13	14
EMS.EMS.CERT	Emergency Medical Technician	C444A	64
ENG.RHT.AA	English and Rhetoric Emphasis	U224A21	24
ENT.CAD.CERT	CAD	C548E	15
ENT.DSN.CERT	Design	C348B	17
ENT.ELC.CERT	Electrical	C446I	58
ENT.ENT.AAS	Mechanical Design	C248V	90
ENT.FAB.CERT	Fabrication	C448S	6
ENT.MEC.AAS	Mechatronics	C249V	43
ENT.MEC.CERT	Mechatronic	C448V	22
ENT.WEL.CERT	Welding	C448Y	46
FET.CMB.CERT	Commercial Building Sustainability	C385A	72
FIR.BOP.CERT	Basic Operations Firefighter	C444D	2
FIR.CFO.CERT	Company Fire Officer	C444E	2
FIR.FIR.AAS	Fire Science	C243B	62
FIR.FIR.CERT	Fire Science	C343A	15
FIR.PRV.CERT	Basic Fire Prevention Officer	C444G	1
GEN.GEN.AGS	Associate In General Studies	L224A	307
HIA.BKG.AAS	Baking And Pastry Degree	C206M	32
HIA.BKG.CERT	Baking And Pastry	С306Н	33
HIA.BVM.CERT	Beverage Management	C306J	3
HIA.CUL.AAS	Culinary Arts	C206L	43
HIA.CUL.CERT	Culinary Training	C420A	27
HIA.HMM.AAS	Hotel/Motel Management	C206H	4
HIA.HMM.CERT	Hotel/Motel Management	C406F	1
HIA.RST.AAS	Restaurant Management	C206F	10
HIA.RST.CERT	Restaurant Management	C306C	4
HRT.GGO.CERT	Greenhouse Growth Operations	C401H	17
HRT.GRM.CERT	Grounds Maintenance	C401C	4
HRT.HRT.AAS	Horticulture	C201A	20
HRT.PAA.CERT	Horticulture-Pesticide Applicator	C401G	5
HRT.SAG.AAS	Sustainable Agriculture Technology	C201E	5
HRT.SAG.CERT	Horticulture: Sustainable Agriculture	C401I	2
HRT.SFD.CERT	Sustainable Food Production	C401E	1
HSE.PED.AS	Health, Sport & Exercise Science Emphasis	U230A36	67
HSE.PET.AS	Health, Sport & Exercise Science-Physical Education Teach Emphasis	U230A36	4
HSE.PTR.CERT	Personal Trainer	C336A	7
HSE.SMG.CERT	Sports Management Certificate	C436B	1
MAT.MAT.AS	Mathematics Emphasis	U230A27	16

NAS.NAS.CERT Nurse Assistant	C417E	51
NUR.NUR.AAS Nursing	C218A	126
OPH.OPH.AAS Ophthalmic Technician	C217I	21
RAS.RAS.AAS Radiologic Technology	C217C	32
REN.REN.AAS Renewable Energy Technology	C260A	8
REN.REN.CERT Renewable Energy Technology	C360A	6
SCI.BIS.AS Biological Sciences Emphasis	U230A26	73
SCI.CHM.AS Chemistry Emphasis	U230A28	14
SCI.DNT.AS Pre-Dentistry Emphasis	U230A30	50
SCI.EGR.AS Pre-Engineering Emphasis	U230A30	85
SCI.ENV.AS Environmental Science Emphasis	U230A29	5
SCI.GOL.AS Geology Emphasis	U230A33	1
SCI.MED.AS Pre-Medicine Emphasis	U230A30	71
SCI.NTR.AS Pre-Nutrition/Dietetics Emphasis	U230A30	13
SCI.NUR.AS Pre-Nursing Emphasis	U230A30	307
SCI.OPT.AS Pre-Optometry Emphasis	U230A30	13
SCI.PHR.AS Pre-Pharmacy Emphasis	U230A30	20
SCI.PHY.AS Physics Emphasis	U230A34	12
SCI.PPO.AS Pre-Profession Emphasis	U230A30	29
SCI.THR.AS Pre-Occupational Therapy Emphasis	U230A30	14
SCI.VET.AS Pre-Veterinary Emphasis	U230A30	39
SOC.ECO.AS Economics Emphasis	U230A08	7
SOC.FLA.AA Foreign Languages Emphasis	U224A16	9
SOC.HIS.AA History Emphasis	U224A46	19
SOC.IBU.AS International Business Emphasis	U230A07	7
SOC.PSC.AA Political Science Emphasis	U224A45	21
SPT.SPT.CERT Sterile Processing Technician	C417G	1
SRT.SRT.AAS Surgical Technology	C216C	32
VIC.DPH.AAS Digital Photography	C249C	14
VIC.DPH.CERT Digital Photography	C348O	6
VIC.GRD.CERT Visual Communications Graphic Design	C348C	32
VIC.VIC.AAS Visual Communication-Graphic Design	C248C	61
VPA.ART.AA Art Emphasis	U224A50	89
VPA.MCM.AA Mass Communication/Multimedia Emphasis	U224A09	26
VPA.MUS.AA Music Emphasis	U224A51	39
VPA.MUT.AA Music Technology Emphasis	U224A52	18
VPA.SPE.AA Speech Communication Emphasis	U224A23	19
VPA.THE.AA Speech/Theatre Emphasis	U224A22	9

Table 6: Fall 2022 Enrollment by Program or Concentration Data Source: 10<sup>th</sup> Day

### Course Section Offering by School and Mode of Delivery-Fall 2022

#### **Definitions**

Extended Remote Learning (ERL): A virtual classroom with scheduled set meeting time(s) each week.

Blended: Classes take place virtually (scheduled weekly meeting times) and required on campus instruction as arranged by the instructor.

Traditional In Person: Classes meet on campus at scheduled meeting time(s) every week.

Online: Classes held in standard online format.

Hybrid: Classes held in standard online format that also requires on campus instruction.

Other: Other classes are generally off campus, and are often facilitated by third party entities (e.g. Dual Credit

courses taught by the high school, Local 399 Facilities Engineering Technology courses).

### **Arts and Sciences**

	In-pe	In-person		Online		Hybrid		er
Department	Count	%	Count	%	Count	%	Count	%
Behavioral Science	72	65%	39	35%				
College Readiness	62	91%	6	9%			3	0%
Counseling	1	100%						
Education	21	64%	12	36%				
English	57	81%	13	19%			3	0%
Health, Sport, Exercise Sci	31	74%	10	24%	1	2%	3	0%
Math	41	68%	19	32%			4	0%
Physical and Life Sciences	82	84%	11	11%	7	7%	2	0%
Social Sciences	29	60%	18	38%	1	2%		
Visual Communication	16	94%	1	6%			2	0%
Visual, Performing, Comm Arts	62	84%	7	9%	5	7%	1	0%
Total	474	76%	136	22%	14	2%	18	0%

Table 7: Fall 2022 Arts and Sciences Course Enrollment

Data Source: Fall 10<sup>th</sup> day

### **Business and Technology**

	In-person		Onl	Online		Hybrid		Other	
Department	Count	%	Count	%	Count	%	Count	%	
Architecture	22	100%							
Automotive Technology	31	100%					3	0%	
Business	42	54%	36	46%			2	0%	
Computer Science	19	61%	12	39%			1	0%	
Criminal Justice Admin	36	84%	7	16%			8	0%	
Engineering Technology	37	100%					2	0%	
Horticulture	6	86%			1	14%	1	0%	
Hospitality Industry Admin	34	100%					7	0%	
Renewable Energy Technology	2	100%							
Total	229	80%	55	19%	1	0%	24	0%	

Table 8: Fall 2022 Business and Technology Course Enrollment

Data Source: Fall 10<sup>th</sup> day

### **Health Careers and Public Services**

	In-person		Online		Hybrid		Other	
Department	Count	%	Count	%	Count	%	Count	%
Allied Health	16	59%	9	33%	2	7%	1	0%
Diagnostic Medical Sonography	14	88%	2	13%				
<b>Emergency Medical Technology</b>	12	100%						
Fire Science Technology	9	100%					1	0%
Medical Assistant	7	100%						
Nurse Assistant	11	100%						
Nursing	70	100%						
Ophthalmic Technician	8	100%						
Radiologic Technology	18	95%	1	5%				
Surgical Technology	6	100%						
Total	171	92%	12	6%	2	1%	2	0%

Table 9: Fall 2022 Health Careers and Public Services Course Enrollment

Data Source: Fall 10<sup>th</sup> day

### **Adult Education**

		l Remote ming	On	line
Department	Count	%	Count	%
Adult Literacy	46	98%	1	2%
English As a Second Language	45	100%		
Total	91	99%	1	1%

Table 10: Fall 2022 Adult Education Course Enrollment

Data Source: Fall 10<sup>th</sup> day

### **Continuing Education**

Continuing Education										
		l Remote ming	Bler	nde d	In-pe	rson	On	line	Oti	her
Department	Count	%	Count	%	Count	%	Count	%	Count	%
Community Education	19	15%	1	1%	30	24%	73	59%	31	0%
Continuing Education	7	1%	7	1%	18	3%	539	95%	79	0%
Ctr for Business and Prof Dev									4	
Ctr for Health Professionals	1	8%	9	75%	2	17%	1	8%		
Facilities Engineering & Tech									41	100%
Total	27	4%	17	2%	50	7%	613	87%	155	0%

Table 11: Fall 2022 Continuing Education Course Enrollment Data Source: Fall  $10^{\rm th}$  day

# **Degree Completions**

## **Completers Counts/Degrees Awarded Counts, FY18-FY22**

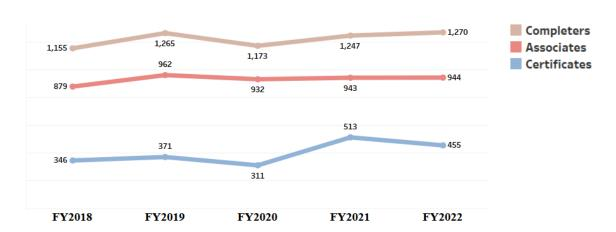


Chart 19: Fiscal Year Completions – 5-yr Trend Data Source: IPEDS Fall Completions Report

# **Completers by Subject/Department and Fiscal Year**

Department	FY18	FY19	FY20	FY21	FY22
Architecture	4	8	10	18	25
Associate in Arts Degree	151	166	192	213	217
Associate in Science Degree	83	89	78	54	57
<b>Automotive Technology</b>	32	28	24	39	39
Behavioral Science	50	47	40	47	46
Business	79	92	88	76	62
Computer Science	25	38	32	42	39
<b>Continuing Education</b>	66	104	71	69	51
Criminal Justice Administration	54	58	54	43	46
Diagnostic Medical Sonography	33	25	3	20	38
Education	37	48	50	46	38
<b>Emergency Medical Technology</b>	2	32	13	6	5
<b>Engineering Technology</b>	44	46	36	54	46
English		6	3	1	1
<b>Facilities Engineering Technology</b>					1
Fire Science Technology	8	8		6	11
General Studies	82	83	125	93	93
Health, Sport, Exercise Science	10	7	5	7	11
Horticulture	4	11	5	15	5
<b>Hospitality Industry Administration</b>	20	30	31	14	14
Math	1	2	3	1	2
Medical Assistant	13	25	23	20	18
Nuclear Medicine Technology	15	15	11	11	8
Nurse Assistant	133	92	106	64	144
Nursing	71	53	44	60	59
Ophthalmic Technician	18	19	16	1	27
Physical and Life Sciences	51	64	63	81	72
Radiologic Technology	25	23	26	29	27
Renewable Energy Technology				2	1
Social Sciences	9	19	6	7	14
Surgical Technology	16	17	14	18	19
Visual Communication	13	10	13	11	21
Visual, Performing, Communication Arts	18	16	21	23	19

Table 12: Fiscal Year Completers by Department, 5-yr Trend

Data Source: Colleague ODS Production

# **Completion by Degrees/Certificates and Fiscal Year**

Department	Degree or Certificate	Academic Program	FY18	FY19	FY20	FY21	FY22
		ARC.ARC.AA	1				
	Associates	ARC.ARC.AAS	2	2	2	4	6
		ARC.IBC.AAS			1	1	2
Architecture		ARC.ARC.CERT		2	2		3
Arcintecture		ARC.BMA.CERT	1	4	3	5	9
	Certificate	ARC.CPT.CERT		2	2	6	6
		ARC.PLM.CERT		2	1	2	4
		ARC.STD.CERT		4	4	2	5
Associate in Arts Degree	Associates	AAD.AA.AA	151	166	192	213	217
Associate in Science Degree	Associates	ASD.AS.AS	83	89	78	54	57
	Associates	AUT.AUT.AAS	13	7	9	8	9
		AUT.GMC.AAS	5	4		14	6
	Associates	AUT.PAC.AAS					2
		AUT.SDM.AAS	6	6	8	8	7
		AUT.AUT.CERT	8	10	4	14	9
Automotive Technology		AUT.BRK.CERT	9	4	2	19	8
		AUT.CVT.CERT					8
	Certificate	AUT.EGP.CERT	7	3	1	18	7
		AUT.ENR.CERT	7	4	7	19	8
		AUT.PAC.CERT				6	3
		AUT.TRN.CERT	5	4	1	18	7
		BES.ANT.AS	1			1	2
		BES.CMS.AA	1				
<b>Behavioral Science</b>	Associates	BES.PHL.AA	1	1	2		1
		BES.PSY.AA	33	29	26	32	28
		BES.SWK.AA	14	17	12	14	15
		BUS.ACC.AAS	7	4	4	6	1
	Associates	BUS.ACC.AS	44	56	50	40	23
Duginage	Associates	BUS.HRM.AAS	11	4	4	3	5
Business		BUS.MGT.AAS	8	11	9	8	4
	Certificate	BUS.ACC.CERT	1	3	3	1	2
		BUS.ADM.CERT					3

BUS.BK.CERT			l						
BUS.ETR.CERT				4	3	6			
BUS.FSV.CERT							1		
BUS.HRM.CERT   2					1	1		4	
BUS.MEA.CERT   2									
BUS.MGT.CERT   1					1		2	4	
BUS.OFA.CERT   2				2	4	3	4		
BUS.SUP.CERT			BUS.MGT.CERT	1	4	6	4	3	
CIS.CIS.AAS			BUS.OFA.CERT	2	1				
Associates			BUS.SUP.CERT			1			
CIS.CSLAS			CIS.CIS.AAS	4	3	1			
CIS.CST.AS			CIS.CNT.AAS		1	1	2	2	
CIS.CYB.AAS			CIS.CSI.AS	8	13	11	9	8	
CIS.CYB.AAS		Associates	CIS.CST.AS	6	5	8	8	9	
CIS.GPR.AAS   1		Associates	CIS.CYB.AAS				3	4	
CIS.LNX.AAS			CIS.DDE.AAS					1	
Computer Science			CIS.GPR.AAS		1	1	1	1	
Certificate			CIS.LNX.AAS		2		1		
CIS.DBS.CERT   1   1   1   1   1   1   1   1   1	<b>Computer Science</b>		CIS.APL.CERT	5	9	3	12	4	
Certificate			CIS.CYB.CERT	1		3			
Certificate			CIS.DBS.CERT		1		1	1	
CIS.SYA.CERT   1			CIS.NTM.CERT	1	2				
CIS.WBA.CERT   1		Certificate	CIS.OAP.CERT	4	5	3	5	1	
CIS.WEB.CERT   1			CIS.SYA.CERT				1		
CIS.WPA.CERT   1   8   8			CIS.WBA.CERT		1				
Associates   CE.FET.AAS   28   33   32   40   29			CIS.WEB.CERT			1	1	1	
Continuing Education         CE.FET.CERT         40         77         42         36         25           CE.HTH.CERT         1           CE.HTH.CERT         1           CIA.CJA.AA         34         35         34         30         22           CJA.CJA.AAS         18         20         17         13         21           CJA.CJA.AS         1         2         2         2           Certificate         CJA.LAE.CERT         1         1         1         3           Diagnostic Medical Sonography         Associates         DMS.DMS.AAS         26         23         20         38           Certificate         DMS.DMS.CERT         7         2         3         EDU.BTH.AA         2         4         9         6         3           Education         Associates         EDU.EAE.AA         4         13         12         8         4			CIS.WPA.CERT		1			8	
Certificate         CE.FET.CERT         40         77         42         36         25           CE.FET.CERT         40         77         42         38         25           Criminal Justice Administration         Associates         CJA.CJA.AAS         18         20         17         13         21           CJA.CJA.AAS         1         2         2         2         2         2         2         2         2         2         2         2         3         2         2         3         2         2         3         2         3         2         3         2         2         3         2         3         2         3         3         2         3         2         3         3         2         3 <th co<="" td=""><td></td><td>Associates</td><td>CE.FET.AAS</td><td>28</td><td>33</td><td>32</td><td>40</td><td>29</td></th>	<td></td> <td>Associates</td> <td>CE.FET.AAS</td> <td>28</td> <td>33</td> <td>32</td> <td>40</td> <td>29</td>		Associates	CE.FET.AAS	28	33	32	40	29
CE.HTH.CERT   1   1   1   1   1   1   1   1   1		C 4°6° 4	CE.FET.CERT	40	77	42	36	25	
Criminal Justice Administration         Associates         CJA.CJA.AAS         18         20         17         13         21           CJA.CJA.AS         1         2         3         2         2         3         2         2         3         2         3         2         3         2         3         2         3         2         3         2         3         2         3         2         4         9         6         3         3         3         2         4         9         6         3         3         3         4         4         13         12         8         4         4         4         4         13         12         8         4         4         4         13         12         8         4         4         13         12         8         4         4         4         13         12         8         4	Education	Certificate	CE.HTH.CERT					1	
Administration         CJA.CJA.AS         1         2         2           Certificate         CJA.LAE.CERT         1         1         1         1         3           Diagnostic Medical Sonography         Associates         DMS.DMS.AAS         26         23         20         38           Certificate         DMS.DMS.CERT         7         2         3         20         20         38           EDU.BTH.AA         2         4         9         6         3         20         3         20         3         20         3         20         3         3         2         4         9         6         3         3         2         4         9         6         3         3         2         4         9         6         3         4         3         4         4         13         12         8         4         4         4         13         12         8         4         4         4         13         12         8         4         4         13         12         8         4         4         13         12         8         4         4         13         12         8         4         4 <td< td=""><td></td><td></td><td>CJA.CJA.AA</td><td>34</td><td>35</td><td>34</td><td>30</td><td>22</td></td<>			CJA.CJA.AA	34	35	34	30	22	
Administration         CJA.CJA.AS         1         2         2           Certificate         CJA.LAE.CERT         1         1         1         3           Diagnostic Medical Sonography         Associates         DMS.DMS.AAS         26         23         20         38           Certificate         DMS.DMS.CERT         7         2         3         2           EDU.BTH.AA         2         4         9         6         3           EDU.EAE.AA         4         13         12         8         4	<b>Criminal Justice</b>	Associates	CJA.CJA.AAS	18	20	17	13	21	
Diagnostic Medical SonographyAssociatesDMS.DMS.AAS26232038CertificateDMS.DMS.CERT723EDU.BTH.AA24963EDU.EAE.AA4131284	Administration		CJA.CJA.AS	1	2	2			
Sonography Certificate DMS.DMS.CERT 7 2 3  EDU.BTH.AA 2 4 9 6 3  EDU.EAE.AA 4 13 12 8 4		Certificate	CJA.LAE.CERT	1	1	1		3	
Sonography Certificate DMS.DMS.CERT 7 2 3 EDU.BTH.AA 2 4 9 6 3 EDU.EAE.AA 4 13 12 8 4	Diagnostic Medical	Associates	DMS.DMS.AAS	26	23		20	38	
Education Associates EDU.EAE.AA 4 13 12 8 4		Certificate	DMS.DMS.CERT	7	2	3			
			EDU.BTH.AA	2	4	9	6	3	
EDITECE VVS 3 2 2 4	Education	Associates	EDU.EAE.AA	4	13	12	8	4	
			EDU.ECE.AAS	3	5	2		4	

	I	EDU.EED.AA	15	12	8	15	12
		EDU.SED.AA	8	6	8	8	5
		EDU.SPC.AA		4	4		2
			3	1	3	4	6
		ECE.CDA.CERT EDU.AID.CERT	1				
	Certificate	EDU.CCA.CERT		1			
		EDU.ECE.CERT	1		3	2	
		EDU.ITC.CERT	1	2	5	3	2
Emergency Medical Technology	Certificate	EMS.EMS.CERT	2	32	13	6	5
	A	ENT.ENT.AAS	8	13	9	10	8
	Associates	ENT.MEC.AAS	7	9	7	12	4
		ENT.CAD.CERT	19	17	7	7	7
Engineering		ENT.DSN.CERT	5	8	13	3	3
Technology	Cartificate	ENT.ELC.CERT					3
	Certificate	ENT.FAB.CERT	1				1
		ENT.MEC.CERT	11	7	6	3	3
		ENT.WEL.CERT		1	5	26	24
English	Associates	ENG.RHT.AA		6	3	1	1
Fire Science	Associates	FIR.FIR.AAS	8	8		6	9
Technology	Certificate	FIR.FIR.CERT					3
<b>General Studies</b>	Associates	GEN.GEN.AGS	82	83	125	93	93
		HSE.ATH.AS	1	2	2		4
		HSE.COA.AS				1	2
<b>TT</b> 1/1 G	Associatos	HSE.PED.AS	1	4	1	2	4
Health, Sport, Exercise Science	Associates	HSE.PET.AS		1			1
Zacreise Science		HSE.SPR.AS			1		
		HSE.WNT.AS			1	1	
	Certificate	HSE.PTR.CERT	8	2		3	
	Associates	HRT.HRT.AAS	2	3	2	1	1
	Associates	HRT.SAG.AAS	1	3	2		
		HRT.AGR.CERT		3		1	
		HRT.GGO.CERT				11	4
Horticulture		HRT.GRM.CERT		1			
	Certificate	HRT.LND.CERT	1	2	1		
		HRT.PAA.CERT				13	4
		HRT.SFD.CERT	1	2			
		HRT.SUS.CERT			1	1	

		HIA.BKG.AAS	7	11	6	4	
	Associates	HIA.CUL.AAS	8	7	8	2	4
		HIA.HMM.AAS	1	3	1	1	4
		HIA.RST.AAS	2	2	5	3	1
Hospitality Industry		HIA.BKG.CERT	4	4	4	1	4
Administration		HIA.BRD.CERT	2	1	4		
	G	HIA.CKD.CERT	3		1		
	Certificate	HIA.CUL.CERT	1	4	4	2	2
		HIA.HMM.CERT	1			1	
		HIA.RST.CERT		2			
Math	Associates	MAT.MAT.AS	1	2	3	1	2
Medical Assistant	Certificate	CMA.CMA.CERT	13	25	23	20	18
Nuclear Medicine Technology	Associates	NUM.NUM.AAS	15	15	11	11	8
Nurse Assistant	Certificate	NAS.NAS.CERT	133	92	106	64	144
NT .	Associates	NUR.NUR.AAS	70	53	44	60	59
Nursing	Certificate	NUR.PNU.CERT	3				
Ophthalmic Technician	Associates	ОРН.ОРН.ААЅ	18	19	16	1	27
	BIS.BTC.AAS	9	2	4	10	11	
		SCI.BIS.AS	12	15	17	12	10
		SCI.CHM.AS	3	4	6	8	6
		SCI.DNT.AS	1	3	5	1	3
		SCI.EGR.AS	2	3	7	3	5
		SCI.ENV.AS		2	2	5	2
		SCI.GOL.AS	1			1	1
Physical and Life	Associates	SCI.MED.AS	1	3	6	8	10
Sciences	Associates	SCI.NTR.AS	1	1	1	1	
		SCI.NUR.AS	3	8	6	9	7
		SCI.OPT.AS					2
		SCI.PHR.AS	1			5	2
		SCI.PHY.AS	3	2	1	2	1
		SCI.PPO.AS	14	19	5	5	5
		SCI.THR.AS			1	3	3
		SCI.VET.AS		2	2	8	6
Radiologic Technology	Associates	RAS.RAS.AAS	25	23	26	29	27
Social Sciences	Associates	SOC.ECO.AS		1		1	3

		SOC.FLA.AA		2			
		SOC.GLB.AA			1		
		SOC.HIS.AA	3	5	3	1	8
		SOC.IBU.AS	2	2	1	2	
		SOC.INT.AA	1	1			
		SOC.PSC.AA	3	7	1	3	3
		SOC.WGS.AA		1			
	Associates	SRT.SRT.AAS		12	14	14	12
Surgical Technology	Certificate SRT.SPT.CERT SRT.SRT.CERT	SRT.SPT.CERT		5		4	7
		SRT.SRT.CERT	16				
	Associates	VIC.DPH.AAS	2	3	4	5	5
	Associates	VIC.VIC.AAS	4	5	5	4	13
Visual	Certificate	VIC.DGM.CERT	1				
Communication		VIC.DPH.CERT	4	2	5	1	1
		VIC.GRD.CERT	2	1	2	2	3
		VIC.LDS.CERT		1	1		
		VPA.ART.AA	7	5	11	8	5
	Associates	VPA.MCM.AA	6	4	6	5	11
Visual, Performing, Communication		VPA.MUS.AA		5	1	2	
Arts	Associates	VPA.MUT.AA	2	1	1	5	
		VPA.SPE.AA	3		2	2	3
		VPA.THE.AA		1		1	
Renewable Energy	Associates	REN.REN.AAS					1
Technology	Certificate	REN.REN.CERT				2	
Facilities Engineering Technology	Certificate	FET.CMB.CERT					1

Table 13: Fiscal Year Completion by Degree, 5-yr Trend Data Source: ICCB Annual Enrollment and Completions file (A1); ICCB Annual Completions (A2) file

## **Student Success**

### Outcomes after Eight Years: Full-Time, First-Time Students, 2013-14 Cohort

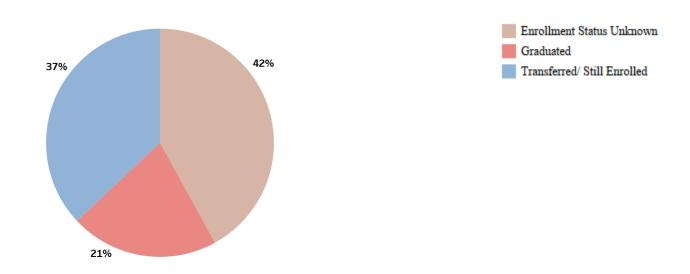


Chart 20: 8-yr Outcomes for Full-Time First-Time Degree/Certificate Seeking Students Data Source: IPEDS Outcome Measures Survey, Winter FY2022

## Retention Rate of Full-Time, First-Time Degree/Certificate Seeking Students By Attendance Status and Cohort Year

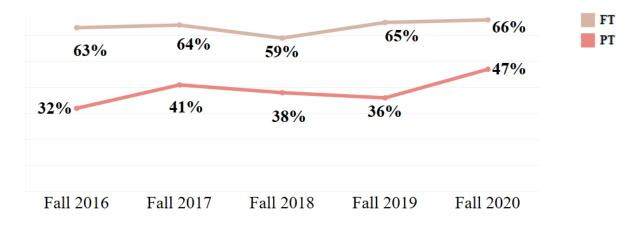


Chart 21: Fall to Fall Retention by Cohort Year – 5-yr Trend Data Source: IPEDS Fall Enrollment Report, Spring FY2022

Graduation Rate of Full-Time, First-Time Degree/Certificate Seeking Undergraduates within 3 Years (150% of normal time to program completion), by Race/Ethnicity and Cohort Year

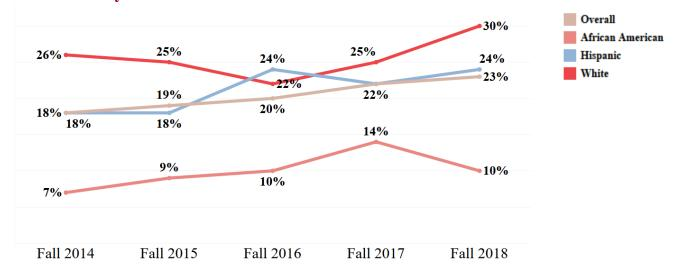


Chart 22: Graduation Rate by Cohort Year – 5-yr Trend Data Source: IPEDS Graduation Rate Report, Winter FY2022

Transfer-out Rate of Full-Time, First-Time Degree/Certificate Seeking Undergraduates within 3 Years (150% of normal time to program completion), by Cohort Year

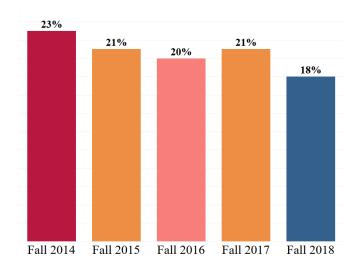


Chart23: Fall to Fall Transfer Rate by Cohort Year – 5-yr Trend Data Source: IPEDS Transfer Rate Report, Winter FY2022

# Tuition, Fees, and Financial Aid

## **Tuition**

Residency Status	Cost Per Credit Hour
In-District	\$143.00
Out-of-District	\$367.00
Out-of-State/International Visa	\$465.00

Table 14: Fall 2022 Tuition Charge by Residency

Data Source: Triton College Catalog

### **Fees**

Fee Type	Cost Per Credit Hour
Student Services	\$7
Auxiliary	\$1
Registration	\$2
Technology	\$6
Online Course	\$25 (Per Course)

Table 15: Fall 2022 Fees

Data Source: Triton College Catalog

## Financial Aid (All Students) - Fall 2020

	<b>Pell Grants</b>	<b>Federal Student</b>
		Loans
Number of students who were awarded aid	2163	226
Percentage who were awarded aid	25%	3%
Total amount of aid awarded	\$8,681,853	\$1,196,744
Average amount of aid awarded	\$4014	\$5295

Table 16: Fall 2020 Undergraduate Financial Aid

Data Source: Winter FY22 IPEDS Survey

## Financial Aid (Full-Time, First-Time Students) – Fall 2020

	Pell Grants	Federal Student Loans	State/local Grants or Scholarships	Institutional Grants or Scholarships
Number of students who were awarded aid	335	23	256	159
Percentage who were awarded aid	44%	3%	34%	21%
Total amount of aid awarded	\$1,667,684	\$109,065	\$318,138	\$698,981
Average amount of aid awarded	\$4978	\$4742	\$1243	\$4396

Table 17: Fall 2020 Full-Time, First-Time Financial Aid

Data Source: Winter FY22 IPEDS Survey

# **Employees**

## **Employment Status Breakdown: Fall 2022**

	Instructional	Non-Instructional	Total
Full-Time	100	288	388
Part-Time	408	192	600
Total	508	480	988

Table 18: Fall 2022 Employment Status

Data Source: ICCB Faculty, Staff, and Salary (C1) Report

## Instructional/Non-Instructional, by Race/Ethnicity and Gender: Fall 2022

	I	<b>Instruction</b>	al	Non-Instructional			Total
	Male	Female	Total	Male	Female	Total	
American Indian	0	1	1	0	1	1	2
Asian	10	15	25	8	10	18	43
Black or African American	14	32	46	22	49	71	117
Hispanic	23	17	40	62	85	147	187
Two or More Races	1	0	1	0	0	0	1
Unknown	15	15	30	3	2	5	35
White	205	160	365	94	144	238	603
<b>Grand Total</b>	268	240	508	189	291	480	988

Table 19: Fall 2022 Employment Status, Race/Ethnicity and Gender

Data Source: ICCB Faculty, Staff, and Salary (C1) Report

# **Facilities**

<b>Building ID</b>	<b>Building Name</b>	<b>Square Footage</b>
A	Learning Resource Center	126,589
В	Student Center	76,085
C	Bookstore	16,160
D	Wade A Steel Science Center	48,726
E	Liberal Arts	48,726
F	Roy C Jones Business Hall	48,726
G	John C Rizzo Health Careers	48,726
Н	Fred R Knoll Technology Center	70,000
I	Cernan Earth and Space Center	13,354
J	Fine Arts Building	39,216
M	Advanced Technology Building	44,923
N	Police Station	21,434
O	Physical Plant	22,230
P	Human Resources and Marketing	7,031
R	Robert M. Collins Center	126,055
T	Industrial Careers Building	83,620

Table 20: Fall 2022 Campus Facilities Footage

Data Source: ICCB Facilities Report

# **Finance**

### **Revenues**

Local Tax Revenue	\$33,025,689
ICCB Grants	\$6,065,505
Federal Revenue	\$4,153,255
Student Tuition and Fees	\$23,718,527
All Other Revenue	\$3,360,224
Total	\$70,323,200

Table 21: Fiscal Year 2022 Operating Revenue Data Source: Triton College 2022 Annual Report

## **Expenditures by Program**

Instruction	\$16,485,077
Academic Support	\$5,060,263
Student Services	\$4,884,211
Public Service	\$1,436,456
Operation & Maintenance	\$9,747,320
Institutional Support	\$10,668,892
Scholarships, Grants & Waivers	\$4,457,452
Total	\$52,739,671

Table 22: Fiscal Year 2022 Operating Expenditures Data Source: Triton College 2022 Annual Report



